

## **ACCREDITATION EVIDENCE**

Title: Graduate Exit Survey Results from the 2022 Graduation Class

**Evidence Type:** Corroborating

Date: Spring 2022

**WAN:** 22-0394

**Classification:** Report

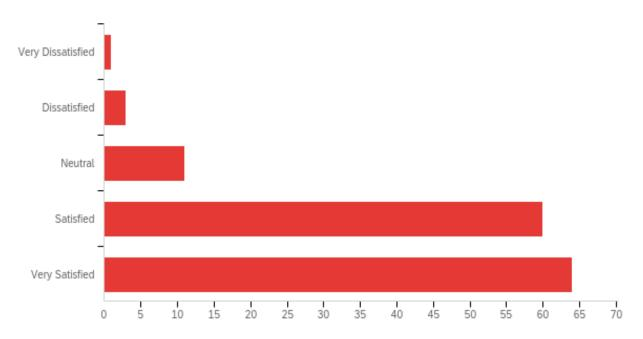
PII: No Redacted: No



# **Default Report**

Graduate Exit Survey 2022
August 25th 2022, 1:00 pm MDT

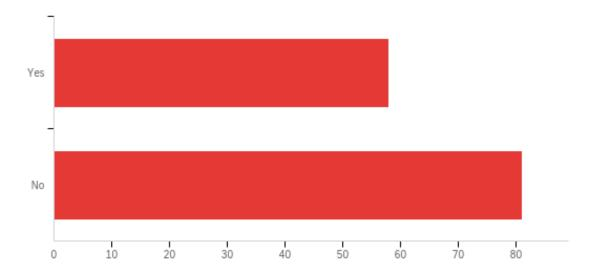
#### Q13 - Overall, how satisfied or dissatisfied are you with your experience Western?



#	Field	Minimum	Maximum	Mean	Std Deviation	Variance	Count
1	Overall, how satisfied or dissatisfied are you with your experience Western?	1.00	7.00	6.18	1.13	1.27	139

#	Answer	%	Count
1	Very Dissatisfied	0.72%	1
2	Dissatisfied	2.16%	3
4	Neutral	7.91%	11
6	Satisfied	43.17%	60
7	Very Satisfied	46.04%	64
	Total	100%	139

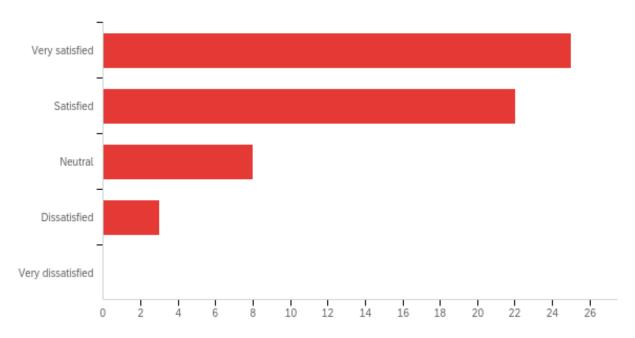
#### Q24 - During your time as a student at Western, did you live on campus?



#	Field	Minimum	Maximum	Mean	Std Deviation	Variance	Count
1	During your time as a student at Western, did you live on campus?	1.00	2.00	1.58	0.49	0.24	139

#	Answer	%	Count
1	Yes	41.73%	58
2	No	58.27%	81
	Total	100%	139

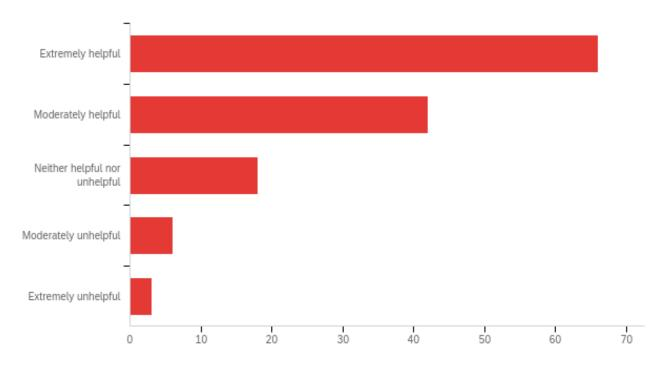
#### Q25 - How satisfied are you with your experience living on campus?



#	Field	Minimum	Maximum	Mean	Std Deviation	Variance	Count
1	How satisfied are you with your experience living on campus?	1.00	5.00	2.38	1.30	1.68	58

#	Answer	%	Count
1	Very satisfied	43.10%	25
3	Satisfied	37.93%	22
4	Neutral	13.79%	8
5	Dissatisfied	5.17%	3
6	Very dissatisfied	0.00%	0
	Total	100%	58

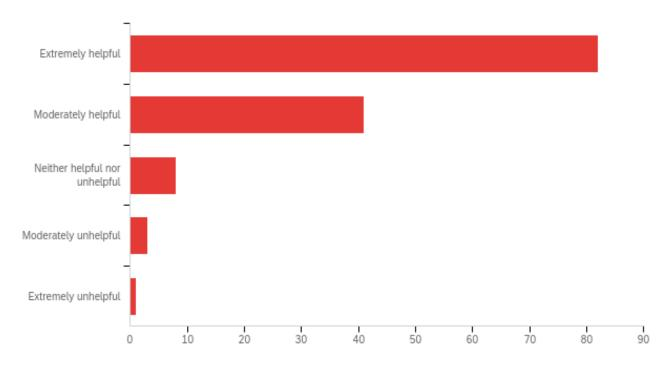
#### Q1 - How helpful or unhelpful was your academic advisor?



#	Field	Minimum	Maximum	Mean	Std Deviation	Variance	Count
1	How helpful or unhelpful was your academic advisor?	1.00	7.00	2.07	1.51	2.28	135

#	Answer	%	Count
1	Extremely helpful	48.89%	66
2	Moderately helpful	31.11%	42
4	Neither helpful nor unhelpful	13.33%	18
6	Moderately unhelpful	4.44%	6
7	Extremely unhelpful	2.22%	3
	Total	100%	135

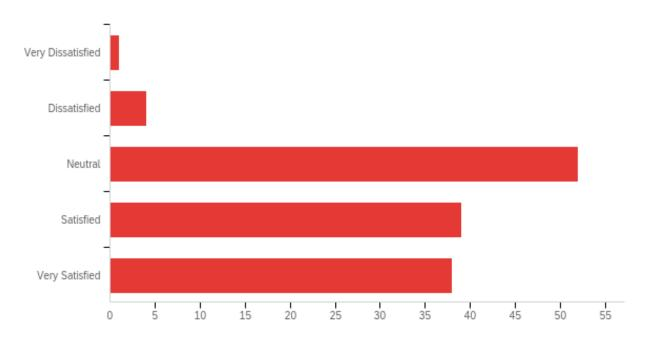
#### Q4 - How helpful was the staff in Mustang Central?



#	Field	Minimum	Maximum	Mean	Std Deviation	Variance	Count
1	How helpful was the staff in Mustang Central?	1.00	7.00	1.64	1.12	1.25	135

#	Answer	%	Count
1	Extremely helpful	60.74%	82
2	Moderately helpful	30.37%	41
4	Neither helpful nor unhelpful	5.93%	8
6	Moderately unhelpful	2.22%	3
7	Extremely unhelpful	0.74%	1
	Total	100%	135

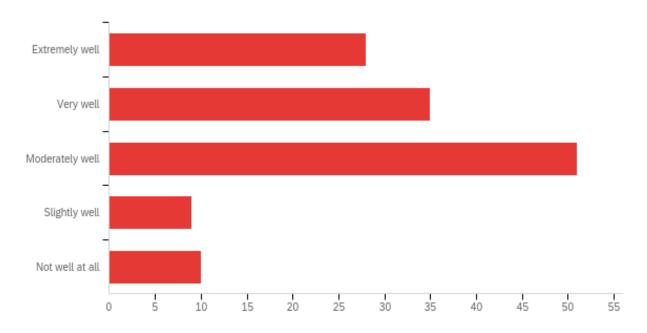
# Q8 - How satisfied or dissatisfied were you with the college sponsored extracurricular activities at Western?



#	Field	Minimum	Maximum	Mean	Std Deviation	Variance	Count
1	How satisfied or dissatisfied were you with the college sponsored extracurricular activities at Western?	1.00	9.00	6.50	2.38	5.68	134

#	Answer	%	Count
1	Very Dissatisfied	0.75%	1
2	Dissatisfied	2.99%	4
4	Neutral	38.81%	52
8	Satisfied	29.10%	39
9	Very Satisfied	28.36%	38
	Total	100%	134

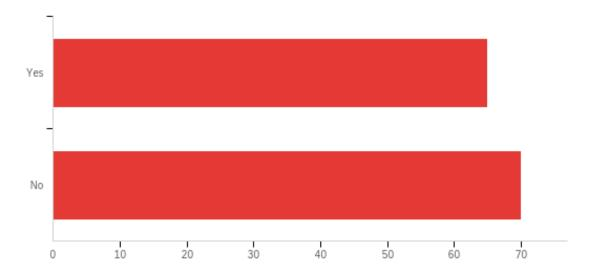
Q26 - How well do you feel the Student Government Association (SGA) represented you as a student?



#	Field	Minimum	Maximum	Mean	Std Deviation	Variance	Count
1	How well do you feel the Student Government Association (SGA) represented you as a student?	1.00	5.00	2.53	1.12	1.26	133

#	Answer	%	Count
1	Extremely well	21.05%	28
2	Very well	26.32%	35
3	Moderately well	38.35%	51
4	Slightly well	6.77%	9
5	Not well at all	7.52%	10
	Total	100%	133

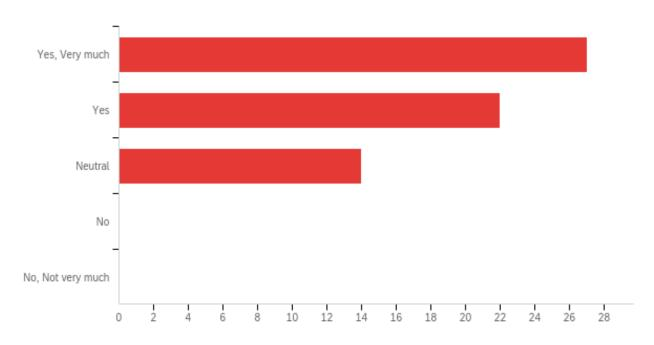
#### Q27 - Did you utilize services provided by Wellbeing and Accessibility?



#	Field	Minimum	Maximum	Mean	Std Deviation	Variance	Count
1	Did you utilize services provided by Wellbeing and Accessibility?	1.00	2.00	1.52	0.50	0.25	135

#	Answer	%	Count
1	Yes	48.15%	65
2	No	51.85%	70
	Total	100%	135

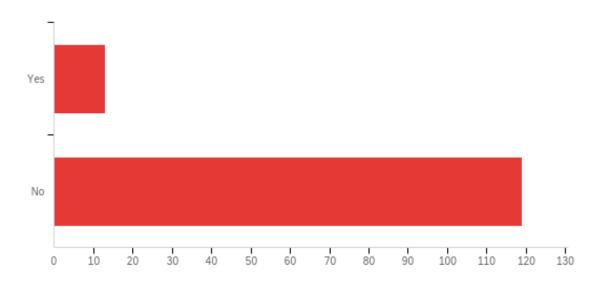
Q28 - Did the Wellbeing and Accessibility services contribute to your academic success while at Western?



#	Field	Minimum	Maximum	Mean	Std Deviation	Variance	Count
1	Did the Wellbeing and Accessibility services contribute to your academic success while at Western?	1.00	3.00	1.79	0.78	0.61	63

#	Answer	%	Count
1	Yes, Very much	42.86%	27
2	Yes	34.92%	22
3	Neutral	22.22%	14
4	No	0.00%	0
5	No, Not very much	0.00%	0
	Total	100%	63

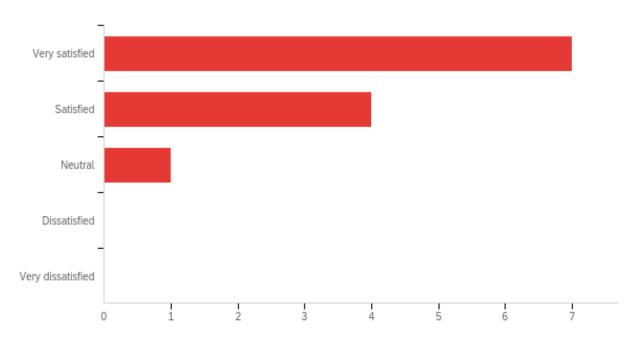
Q29 - Did you have children that attended the Children's Center while you were a student at Western?



#	Field	Minimum	Maximum	Mean	Std Deviation	Variance	Count
1	Did you have children that attended the Children's Center while you were a student at Western?	1.00	2.00	1.90	0.30	0.09	132

#	Answer	%	Count
1	Yes	9.85%	13
2	No	90.15%	119
	Total	100%	132

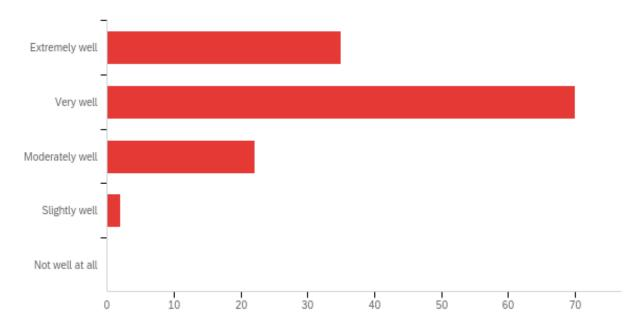
Q30 - How satisfied are you with the service the Children's Center provided to you and your children?



#	Field	Minimum	Maximum	Mean	Std Deviation	Variance	Count
1	How satisfied are you with the service the Children's Center provided to you and your children?	1.00	3.00	1.50	0.65	0.42	12

#	Answer	%	Count
1	Very satisfied	58.33%	7
2	Satisfied	33.33%	4
3	Neutral	8.33%	1
4	Dissatisfied	0.00%	0
5	Very dissatisfied	0.00%	0
	Total	100%	12

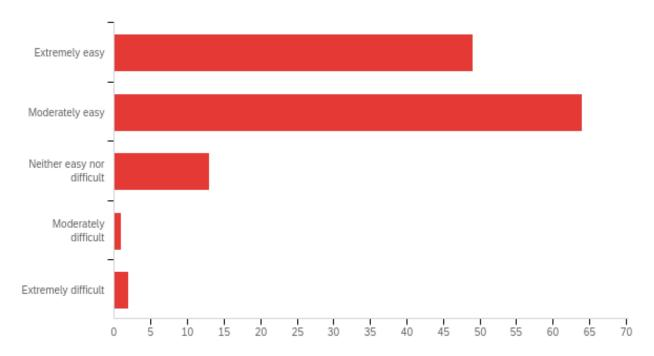
#### Q9 - Overall, how well do the faculy at Western teach?



#	Field	Minimum	Maximum	Mean	Std Deviation	Variance	Count
1	Overall, how well do the faculy at Western teach?	1.00	4.00	1.93	0.71	0.50	129

#	Answer	%	Count
1	Extremely well	27.13%	35
2	Very well	54.26%	70
3	Moderately well	17.05%	22
4	Slightly well	1.55%	2
5	Not well at all	0.00%	0
	Total	100%	129

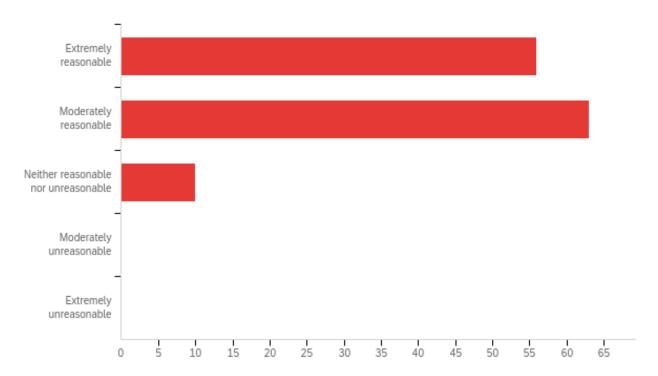
## Q10 - How easy or difficult is it to register for courses at Western?



#	Field	Minimum	Maximum	Mean	Std Deviation	Variance	Count
1	How easy or difficult is it to register for courses at Western?	1.00	7.00	1.93	1.14	1.29	129

#	Answer	%	Count
1	Extremely easy	37.98%	49
2	Moderately easy	49.61%	64
4	Neither easy nor difficult	10.08%	13
6	Moderately difficult	0.78%	1
7	Extremely difficult	1.55%	2
	Total	100%	129

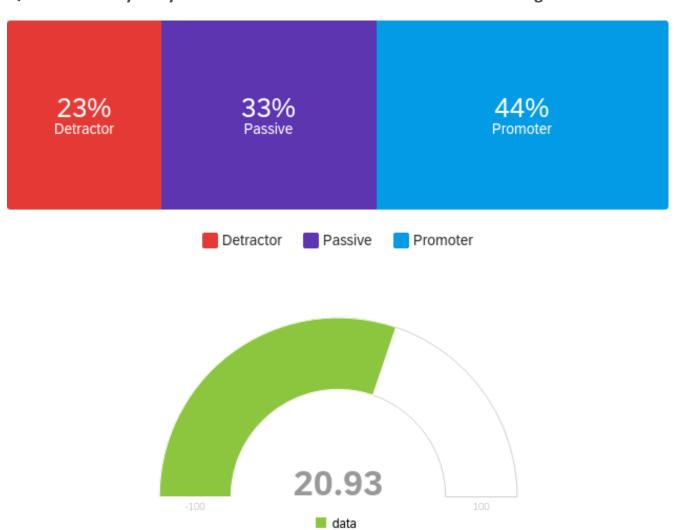
#### Q12 - How reasonable or unreasonable is the cost of courses/tuition at Western?



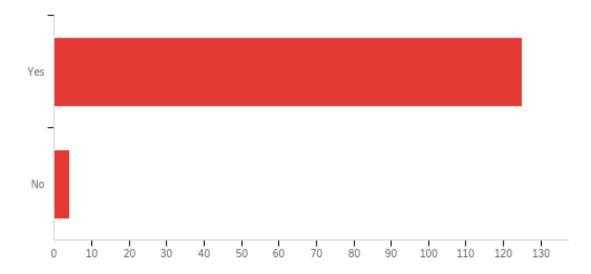
#	Field	Minimum	Maximum	Mean	Std Deviation	Variance	Count
1	How reasonable or unreasonable is the cost of courses/tuition at Western?	1.00	4.00	1.72	0.82	0.67	129

#	Answer	%	Count
1	Extremely reasonable	43.41%	56
2	Moderately reasonable	48.84%	63
4	Neither reasonable nor unreasonable	7.75%	10
6	Moderately unreasonable	0.00%	0
7	Extremely unreasonable	0.00%	0
	Total	100%	129

Q15 - How likely are you to recommend Western to friends or colleagues?



#### Q17 - Did you accomplish your goals at Western?



#	Field	Minimum	Maximum	Mean	Std Deviation	Variance	Count
1	Did you accomplish your goals at Western?	1.00	5.00	1.12	0.69	0.48	129

#	Answer	%	Count
1	Yes	96.90%	125
5	No	3.10%	4
	Total	100%	129

#### Q16 - Please provide us an email address where you can be reached after graduation.

Please provide us an email address where you can be reached after graduation.
Robisonjessica307@gmail.com
Tommyclark@westernwyoming.edu
Payton.bret.Stewart@gmail.com
opallovatt@gmail.com
Lindaboutin@westernwyoming.edu
Bandin2408@gmail.com
blue22218@gmail.com
ramsaye.wakinekona@gmail.com
Joshuaduckwitz@gmail.com
shelbya@wyoming.com
npeden02@gmail.com
beckadriana00@gmail.com
pala0627@gmail.com
r.46.hawks.a@gmail.com
bmxwtp83@gmail.com
kierstyn.revelli@gmail.com
hellsinginaki@gmail.com
adrienne.revelli@gmail.com
Ambereaston@rocketmail.com
tianaotu@yahoo.com
noahhafarms@gmail.com
ciarra_valdez@yahoo.com
ginesems@gmail.com
Cdoroha@gmail.com
manami05200520@gmail.com
Cassidy.jaye37@outlook.com
mickaelhealey@yahoo.com

www.gaminwilly@gmail.com
lecroft20@gmail.com
Awnichol24@hotmail.com
brynnsoelberg@westernwyomong.edu
krestonklein01@outlook.com
Ashlee.woody24@gmail.com
jorjawarembourg@gmail.com
inezqoconnor@gmail.com
tray6717@gmail.com
brennacragun3@gmail.com
qstew22@gmail.com
connienethelle@hotmail.com
elijahviper@gmail.com
Denise311s@yahoo
abbieb212@gmail.com
Raquelevamaestas@yahoo.com
tommyedwards02@yahoo.com
Hannahlamon7@gmail.com
strocklindy000@gmail.com
stars-4me@live.com
Kobyjohnson197@gmail.com
gaigehardy15@gmail.com
blingnmud614@gmail.com
samanthawhite185@gmail.com
estbae326@gmail.com
gricks03@yahoo.com
kenzeemb@gmail.com
Thaharvey@gmail.com
Meidingera057@gmail.com
Gabbydawn15@yahoo.com

calebnathan28@gmail.com
Tyce.raddon@gmail.com
Piazzagirlz@gmail.com
Kyleemb02@gmail.com
Ajsmama27@gmail.com
Rileynicoleprice@gmail.com
chargers0309@gmail.com
dayna.lynne88@gmail.com
clw8614@icloud.com
Caitlinlind8245@yahoo.com
kayleepluhar@gmail.com
HannahRMoore32@gmail.com
tyson.torrez1@gmail.com
Kendrick1@hotmail.com
harperjeanhewitt@gmail.com
camrynpierantoni@gmail.com
kevinmei8@outlook.com
ashwolfe03@gmail.com
westoncox32@gmail.com
Adrian.ancayaasencios@gmail.com
Jakechavez18@gmail.com
cervanteskevin2000@icloud.com
domanikgunyan1@gmail.com
alishaadler@gmail.com
jenniterrazas722@gmail.com
rebeccawilliams.wy@gmail.com
klmonzon.m@gmail.com
Maggieks01@gmail.com
pao77terrazas_olmedo@live.com
Bagumas2006@gmail.com

darbisessions@gmail.com
Chaconemily14@hotmail.com
Dancing.jean69@gmail.com
2bsanderson517@gmail.com
Jasonstarkey27614@gmail.com
Evilg121@gmail.com
rhys.brandt@icloud.com
ty_alcorn@hotmail.com
a.fitchorn7@icloud.com
ptlapp19@gmail.com
Jess1213.jl@gmail.com
ctratti@icloud.com
mikkimakie369@gmail.com
damienkroese@gmail.com
allyshae23@gmail.com
kimberlys1@email.com
kmnowland@outlook.com
Jingjingli100101@gmail.com
abbie1116william@gmail.com
alexshafe11702@gmail.com
Tankhusband10@gmail.com
19meimi@gmail.com
kimzisawyer@gmail.com
1duncan.elder@gmail.com
Shelbieprice31@gmail.com
carchuleta1363@msn.com
madisontrovillion@yahoo.com
Ajjessen16@gmail.com
crystaljordan619@yahoo.com
Hla1974@msn.com

## Q18 - Please provide us a mailing address where you can be reached after graduation.

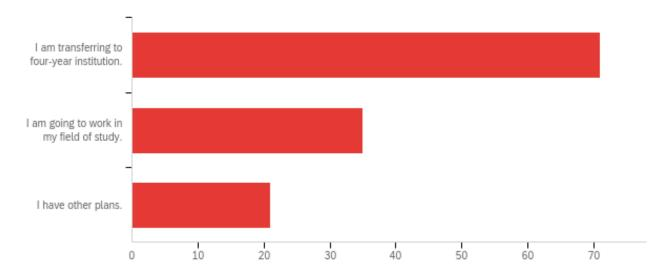
Address	City	State	Zip
449 Yellowstone Road	Rock Springs	WY	82901
107 commerce dr.	Green River	Wyoming	82935
1226 Mckinley Ave.	Rock Springs	Wy	82901
2600 college drive	Rock springs	Wyoming	82901
2216 Sierra Rd	Rock Springs	WY	82901
1680 Blair ave	Rock Springs	WY	82901
2250 Cumorah Way Apt. C	Green River	WY	82935
89-1082 Puawiliwili pl.	Waianae	Hawaii	96792
511S 21st Street Apt-D7	Laramie	Wyoming	82070
2713 Smarty Jones Lane	Rock Springs	Wy	82901
214 West Willow PO Box 992	Lyman	Wyoming	82937
511 S 21st St. Apt D-7	Laramie	WY	82070
19830 SE 328th PI	Auburn	WA	98092
1700 Swanson Dr.#32	Rock Springs	WY	82902
1815 South Carolina Dr	Green River	Wy	82935
850 Blue Sage Way	Rock Springs	wyoming	82901
1815 South Carolina Dr	Green River	WY	82935
855 Sundance ave	Evanston	Wy	82930
5788 south Walden Glen drive	Salt Lake City	Utah	84123
2600 College Drive	Rock Springs	Wyoming	82901
932 w 3020 n	Lehi	Utah	84043
P.O. Box 353	Mountain View	WY	82939
2028 Reagan avenue	Rock springs	Wyoming	82901
710 Easy St	Green River	WY	82935
1700 swanson dr	rock springs	wy	82901
63 Quadrant Drive	Rock Springs	WY	82901
1320 War Emblem Lane	Rock Springs	WY	82901

7313 El Camino Real	Cheyenne	WY	82009
1521 Pinecrest Dr	Ogden	Utah	84403
1221 secretariat	Rock springs	Wyoming	82901
	Heber	Ut	84032
1624 e abajo peak court P.O Box 1705	Pinedale	WY	82941
16 CB Lane	Pinedale	WY	82941
1811 South Quebec Way	Denver	Co	80231
5822 s 4175 w	Roy	UT	84067
1108 Winchester Boulevard	Rock Springs	WY	82901
210 Ridge Lane	Evanston	WY	82930
110 Ute Court	Evanston	WY	82930
741 WillowDrive	Mountain view	Wy	82939
4217 w cinnabar ave	Phoenix	Az	85051
1625 Wyoming dr	Green river	Wyoming	82935
509 Fremont ave	Rock springs	WY	82901
55n 300w	Henefer	UT	84033
50 Reliance Rd#31	Rock Springs	WY	82901
PO BOX 1282	Rawlins	WY	82301
1096 Marciano Way	Grantsville	UTAH	84029
P.O.Box 5381	Etna	WY	83118
2744 Bastion dr	Rock springs	Wy	82901
221 Sherman St	Rock Springs	WY	82901
71 West 1800 South	Perry	UTAH	84302
3250 scott drive	rock springs	wyoming	82901
700 Ironwood	Green river	Wyoming	82935
1804 Elk St Lot 225	Rock Springs	WY	82901
P.O. Box 453	Baggs	Wyoming	82321
211 West Fork Road	CASPER	WY	82601
P.O. Box 2452	Beaver	Utah	84713
325 Firehole Pl	Green River	Wyoming	82935-5407

3250 Scott Drive	Rock Springs	WY	82901
619 w davis	Rawlins	Wyoming	82301
2210 new hampshire	Green River	Wy	82935
771 Kennington Burton Rd	Afton	Wyoming	83110
822 Connecticut Ave	Rock Springs	Wy	82901
1804 Elk Street Lot 217	Rock Springs	Wy	82901
1220 Upland Way	Green River	Wyoming	82935
910 Gannett Dr Lot 115	Rock Springs	WY	82901
1388 Alpine St	Rock Springs	Wyoming	82901
310 Tyler	Rock Spring	WY	82901
2616 Artesian Circle	Rock Springs	Wyoming	82901
POBox 33	Lyman	WY	82937
1201 Clark St	Rock Springs	Wyoming	82901
1480 Walnut St	Rock Springs	Wyoming	82901
1325 Juniper Drive	Rock Springs	WY	82901
106 Castlehale Way	Evanston	Wyoming	82930
847 West Hoback st.	Pinedale	Wyoming	82941
1645 east Teton blvd	Green River	Wyoming	82935
45 Purple Sage Rd Lot 75	Rock Springs	WY	82901
117 White Mountain Drive	Rock Springs	Wyoming	82901
413 N Front St	Rock Springs	WY	82901
1804 elk st #132	Rock springs	Wyoming	82901
1224 Summit Street	Evanston	WY	82930
608 Rampart Drive	Rock Springs	WY	82901
P.O. Box 63	Afton	Wy	83110
222 Gateway Blvd #75	Rock Springs	WYOMING	82901
1804 elk street lot 239	Rock springs	Wyoming	82901
915 Walnut St	Rock Springs	WY	82901
725 Massachusetts Ave	Rock Springs	WY	82901
304 Monroe St	Rawlins	WY	82301

516 Talladega Dr	Rock Springs	WY	82901-7763
166 foothill blvd lot E	Rock Springs	WY	82901
P.O. Box 1833	Rock springs	Wy	82901
Po. Box 267	Green River	Wyoming	82935
1040 ELM WAY	ROCK SPRINGS	Wyoming	82901-4102
166 Foothill Blvd. #80	Rock springs	Wyoming	82901
1809 Carson Street	Rock Springs	Wyoming	82901
1804 Elk Streer Lot 128	Rock Springs	Wyoming	82901
1030 Washakie Avenue	Green River	WY	82935
1228 Ritter Street	Rawlins	Wy	82301
127 Red Hawk Ave	Evanston	Wy	82930
605 Topaz Street	Kemmerer	Wyoming	83101
1048 Oak Way	Rock Springs	WY	82901
201 presidents' cir	Salt Lake city	Utah	84112
9201 University City Blvd	Charlotte	North Carolina	28223
800 Hillside Drive	Green River	Wyoming	82935
3700 Madison dr	Rock springs	Wy	82901
915 Walnut St Apt 105C	Rock Springs	Wyoming	82901
1924 Sunset Dr. Apt J32	Rock Springs	Wyoming	82901
1701 County Road 122	Thayne	WY	83127
1132 Sorensen Dr.	KEMMERER	WY	83101
208 College Ct	Rock Springs	WY	82901
105 Cottonwood Street	Rock Springs	WY	82901
38 Aggie Village Apt G	Logan	Utah	84341
1700 Swanson dr #200	Rock Springs	WY	82901
1314 Kimberly Ave	Rock Springs	Wyoming	82901

#### Q19 - What are your plans after graduation?



#	Field	Minimum	Maximum	Mean	Std Deviation	Variance	Count
1	What are your plans after graduation?	1.00	3.00	1.61	0.75	0.57	127

#	Answer	%	Count
1	I am transferring to four-year institution.	55.91%	71
2	I am going to work in my field of study.	27.56%	35
3	I have other plans.	16.54%	21
	Total	100%	127

#### Q20 - College Name

College Name
University of Wyoming
Barlcay College
Western Wyoming community college
Western Wyoming Community College
Casper College
Coker university
University of Wyoming
Utah State University
Western Wyoming Community College
Western Wyoming Community College
University of Wyoming
University of Wyoming
Undecided
Southwest Minnesota State University
WWCC
Western Wyoming Community College
Western Wyoming Community College
University of Wyoming
University of Wyoming
University of utah
University of Wyoming
university of wyoming
Radford
Utah State University
Westminster College
University of Wyoming
University of Minnesota

Undecided	
Western Governors University	
Asu	
Western Wyoming community college	
Black Hills State University	
University of Wyoming	
Dixie State University	
University of South Dakota	
University of Wyoming	
weber state university	
Uwyo	
University of Wyoming	
Western Wyoming community college	
University of Wyoming	
University of Wyoming	
Weber	
Weber Western Wyoming Community College	
Western Wyoming Community College	
Western Wyoming Community College University of Wyoming	
Western Wyoming Community College University of Wyoming Weber	
Western Wyoming Community College University of Wyoming Weber University of Wyoming	
Western Wyoming Community College University of Wyoming Weber University of Wyoming University of Wyoming	
Western Wyoming Community College University of Wyoming Weber University of Wyoming University of Wyoming Utah Valley University	
Western Wyoming Community College University of Wyoming Weber University of Wyoming University of Wyoming Utah Valley University University of Wyoming	
Western Wyoming Community College University of Wyoming Weber University of Wyoming University of Wyoming Utah Valley University University of Wyoming UNIVERSITY OF WYOMING	
Western Wyoming Community College University of Wyoming Weber University of Wyoming University of Wyoming Utah Valley University University of Wyoming UW Western Wyoming Community College	
Western Wyoming Community College University of Wyoming University of Wyoming Utah Valley University University of Wyoming UW Western Wyoming Community College Valley City State University	
Western Wyoming Community College University of Wyoming Weber University of Wyoming University of Wyoming Utah Valley University University of Wyoming UW Western Wyoming Community College Valley City State University Texas Tech University	

Western Wyoming Community College
WGU
BYU Pathway World Wide
Western Wyoming community college
University of utah
University of North Carolina
Stephens College
Weber
Weber State University
Utah State University

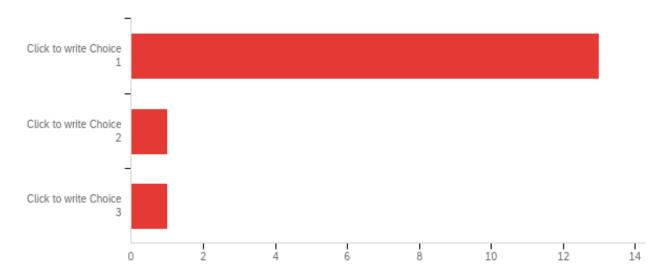
#### Q21 - Employer Name

Employer Name
Western mine tools
Cathedral Home for Children
Wyoming Machinery Company
Evanston Regional Hospital
Evanston Regional Hospital
Albertsons
Dont know yet
Mission at castle rock rehabilitation center
Hexion Inc.
Mhsc
Western Wyoming Community College
Na
Sage Electric Solutions LLC
ECI
Sportsmans Warehouse
Pickle's Discount Mattresses, LLC
Self employed
Sheridan Veteran Affairs Hospital
Solvay
Sweetwater Medics
N/A
Hilcorp Energy
Genesis Alkali
Unknown
School district 2
Badger daylighting
NA/A

## Q22 - What are your plans?

What are your plans?
Go to dental hygiene school
Work
Waiting to see if I am accepted to program at Weber State
N/A
Mission for the Church of Jesus Christ of Latter Day Saints
Attending wester for bachelors in business
Work in Sales
I'm working
More school
Test the waters and try different things I'm interested in before possibly going back to school
Begin a working internship
Get married and go to private hygiene school
Work
Nursing school
Continue at Western for another degree
Go back for my bachelors
To come back and get my EMT license through Western
to find a place to go back to college
Get a job. Not able to get into my field of study.

#### Q23 - Click to write the question text



#	Field	Minimum	Maximum	Mean	Std Deviation	Variance	Count
1	Click to write the question text	1.00	3.00	1.20	0.54	0.29	15

#	Answer	%	Count
1	Click to write Choice 1	86.67%	13
2	Click to write Choice 2	6.67%	1
3	Click to write Choice 3	6.67%	1
	Total	100%	15